



Ultra Low Profile 0805 Power Divider 50Ω to 50Ω



Description

The PD2328J5050S2 is a low profile, sub-miniature Wilkinson power divider in an easy to use surface mount package. The PD2328J5050S2 is ideal for high volume manufacturing and delivers higher performances than traditional printed and lumped element solutions. The PD2328J5050S2 is matched to 50 Ω and has a height profile of 0.5 mm which is ideal for high level integrations in the following markets: WiMAX, 802.11b & g, Bluetooth, ZigBee, and XM & Sirius radio. The PD2328J5050S2 does not include the resistive element and therefore, requires an external resistor for operation. The PD2328J5050S2 is available on tape and reel for high volume manufacturing pick and place.

Detailed Electrical Specifications: Specifications subject to change without notice.

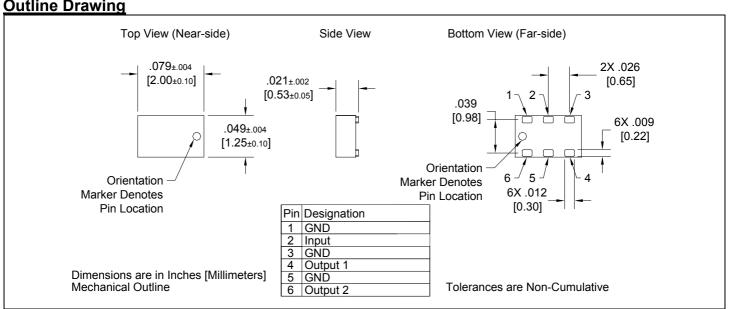
Features:

- 2300-2800 MHz
- 21 dB Isolation (output ports)
- **Good Return Loss**
- 0.5mm Height Profile
- 50Ω Input / 50Ω Outputs
- **Low Insertion Loss**
- **Surface Mountable**
- Tape & Reel
- **Non-conductive Surface**
- **RoHS Compliant**
- **External Resistor Required**

Specifications subject to change without notice.										
		R								
	Parameter	Min	Тур.	Max	Unit					
	Frequency	2300		2800	MHz					
	Input Port Impedance		50		Ω					
	Output Port Impedance		50	_	Ω					
	Return Loss	15	19		dB					
	Insertion Loss*		0.3	0.5	dB					
1	Amplitude Balance		0.1	0.3	dB					
	Phase Balance		1	2	Degrees					
	Isolation (Output Ports)	17	21	_	dB					
	Power Handling			2	Watts					
	Operating Temperature	-55		+85	°C					

^{*} Insertion Loss stated at room temperature (Insertion Loss is approximately 0.1 dB higher at +85 °C)

Outline Drawing





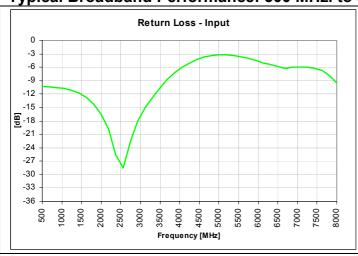


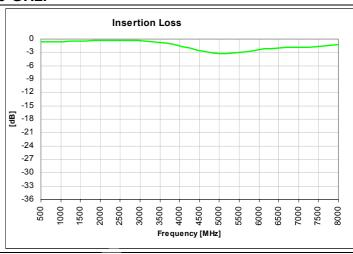
USA/Canada: (315) 432-8909 Toll Free: (800) 411-6596 +44 2392-232392 Europe:

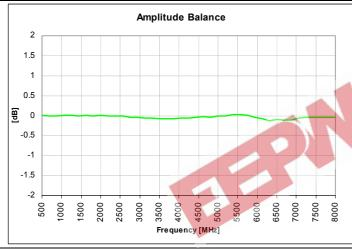
Model PD2328J5050S2

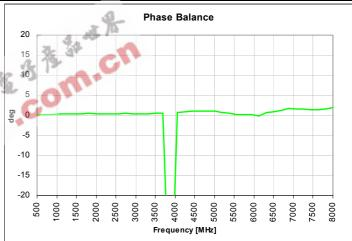


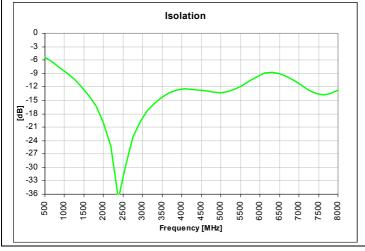
Typical Broadband Performance: 500 MHz. to 8.0 GHz.











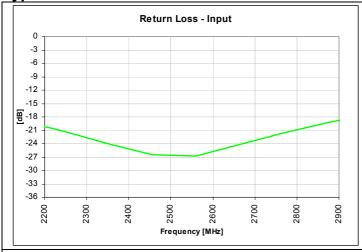




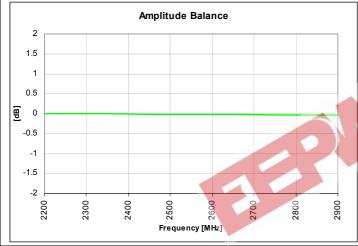


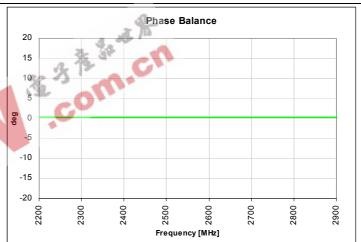


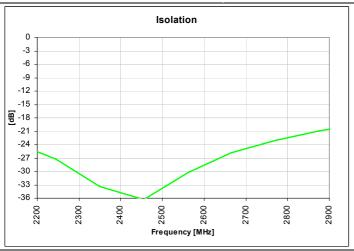
Typical Performance: 2200 MHz. to 2900 MHz.











Model PD2328J5050S2





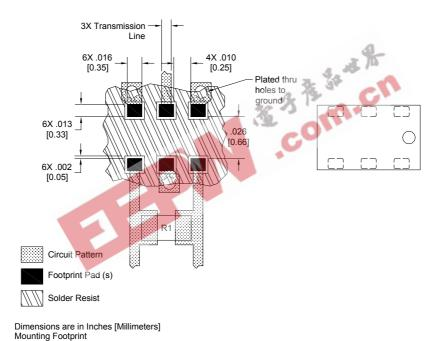
Mounting Configuration:

In order for Xinger surface mount components to work optimally, the proper impedance transmission lines must be used to connect to the RF ports. If this condition is not satisfied, insertion loss, Isolation and VSWR may not meet published specifications.

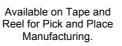
An example of the PCB footprint used in the testing of these parts is shown below. In specific designs, the transmission line widths need to be adjusted to the unique dielectric coefficients and thicknesses as well as varying pick and place equipment tolerances. In addition, since the PD2328J5050S2 is a Wilkinson power divider, an external $0603\ 100\Omega$ resistor must be mounted in locations R1 as shown in the Figure below.

All of the Xinger components are constructed from ceramic filled PTFE composites which possess excellent electrical and mechanical stability having X and Y thermal coefficient of expansion (CTE) of 17 ppm/°C.

Pad Footprint w/ 0603 Resistor Locations



USA/Canada: Toll Free: Europe: (315) 432-8909 (800) 411-6596 +44 2392-232392

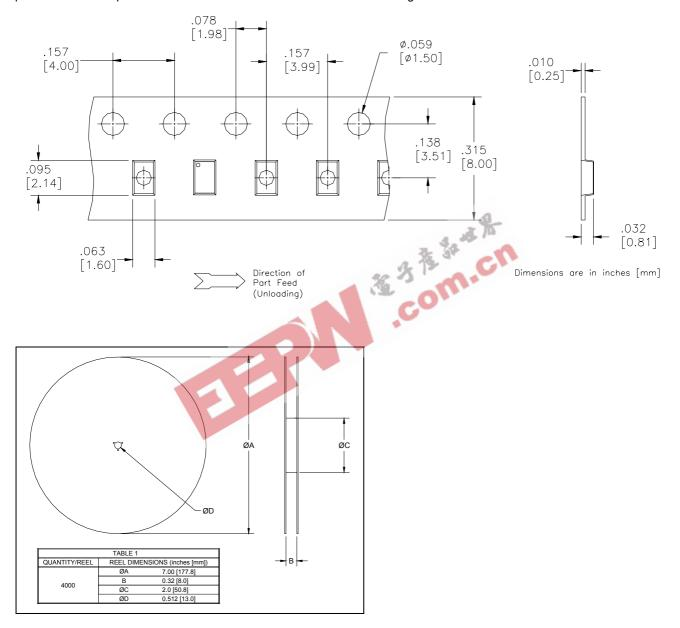






Packaging and Ordering Information

Parts are available in reels and are packaged per EIA 481-2. Parts are oriented in tape and reel as shown below. Minimum order quantities are 4000 per reel. See Model Numbers below for further ordering information.







BD 2425 J 50 100 A 00

Function	Frequency	Package Dimensions	Unbalanced Impedance	Balanced Impedance + Coupling	Plating Finish	Codes
B = Balun BD = Balun + DC F = Filter FB = Filter / Balun C = 3dB Coupler DC = Directional J = RF Jumper X = RF cross over	1416 = 1400 - 1600 MHz 1722 = 1700 - 2200 MHz 2326 = 2300 - 2600 MHz 2425 = 2400 - 2500 MHz 3150 = 3100 - 5000 MHz	A = 150 x 150 mils (4mm × 4mm) C = 120 x 120 mils (3mm × 3mm) E = 100 x 80 mils (2.5mm × 2mm) J = 80 x 50 mils (2mm × 125mm) L = 60 x 30 mils (1.5mm × 0.75mm) N = 40 x 40 mils (1mm × 1mm)	50 = 50 Ohm 75 = 75 Ohm	$\begin{array}{l} 25 = 25~\Omega~Balanced\\ 30 = 30~\Omega~Balanced\\ 50 = 50~\Omega~Balanced\\ 75 = 75~\Omega~Balanced\\ 100 = 100~\Omega~Balanced\\ 150 = 150~\Omega~Balanced\\ 200 = 200~\Omega~Balanced\\ 300 = 300~\Omega~Balanced\\ 400 = 400~\Omega~Balanced\\ 400 = 3dB~Hybrid\\ 10 = 10dB~Directional\\ 20 = 20dB~Directional \end{array}$	A = Gold P = Tin-Lead	



USA/Canada: Toll Free: Europe: (315) 432-8909 (800) 411-6596 +44 2392-232392

Available on Tape and Reel for Pick and Place Manufacturing.

